Harvard-Radcliffe Class of 1973

50th Reunion

Confidential

Class Survey

Results to be presented on Wednesday, May 31, 2023
9:00 am - 10:30 am

Sanders Theatre



1 Welcome

Thank You

The Survey Committee

Chairs:

Stan Mark and Walt Mercer

Committee members

Marilyn Go, Rich Kelly, Manuel Monteiro, Walter Morris, Therese Steiner, Rick Weil

Additional thanks go out to several classmates who offered their comments and suggestions: Jesse Ausubel, Donna Brown, Ellen Fireman, Dick Friedman, Louise Ritchie, Natalie Shiras, and Bob Waldinger.

Special Thanks

Special thanks go out to VINCE LACKNER '72 who helped craft the survey in so many ways...from the technical side to embedding the logic into how the questions and answers were posed to solving specific issues that our beta testers experienced.

Vince produced and presented the survey for the Class of 1972 last year so he provided us with his wonderful experience and insight that steered the committee away from any pitfalls that we might have faced. Vince spent countless hours working with the committee to make this survey the best it could be, and we are so grateful for his involvement.

Thank you!

Additional Thanks

Additional thanks go to STEPH KENNEDY, Tableau guru extraordinaire from Houston, TX, who helped format the survey data into the wonderful visual presentations that you are about to see.

She also helped Vince with his Class Survey presentation last year at the 50th Reunion of the Class of 1972.

Thank you!

Class Overview

Members of Class: ~1,500

Deceased: 153

Classmates Attending Reunion: 485

Submitted Class Survey: 481

Class Survey Submissions

% of Submitters Attending: 55% (264/481)

Survey Submission: Female 26% (125/475)*

Male 73% (348/475)*

Trans 0.4% (2/475)*

^{* 6} did not answer Gender question

Text Fields

of Words Entered

174,881

~400 words per classmate

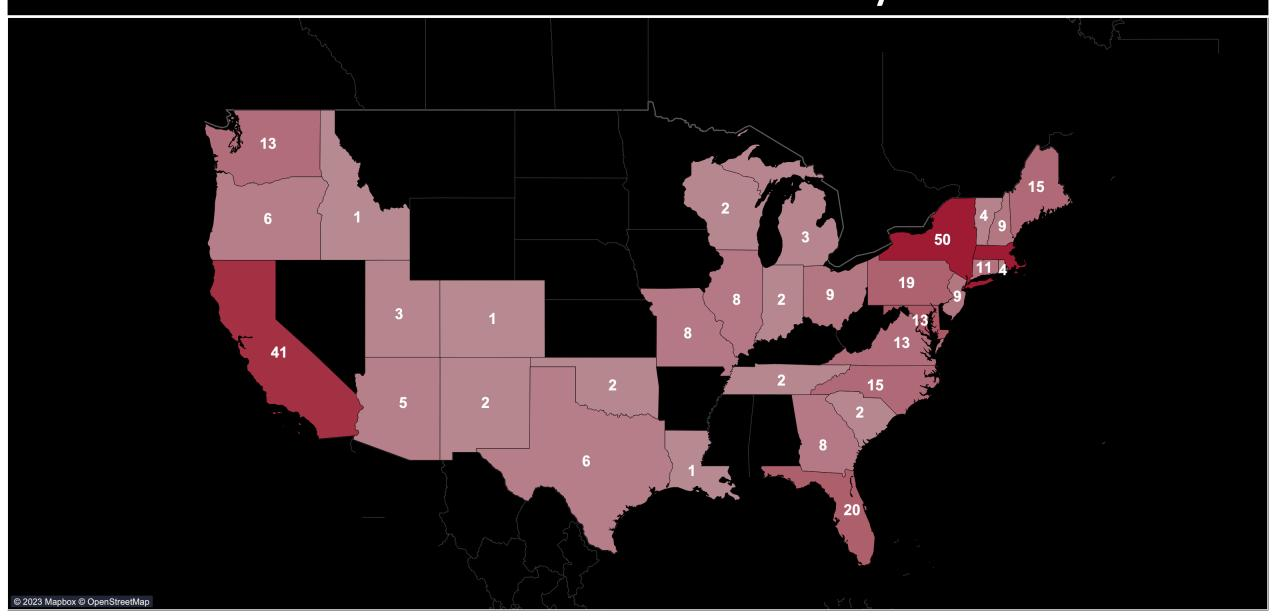
Profile Highlights from 481 respondents by high percentage answers

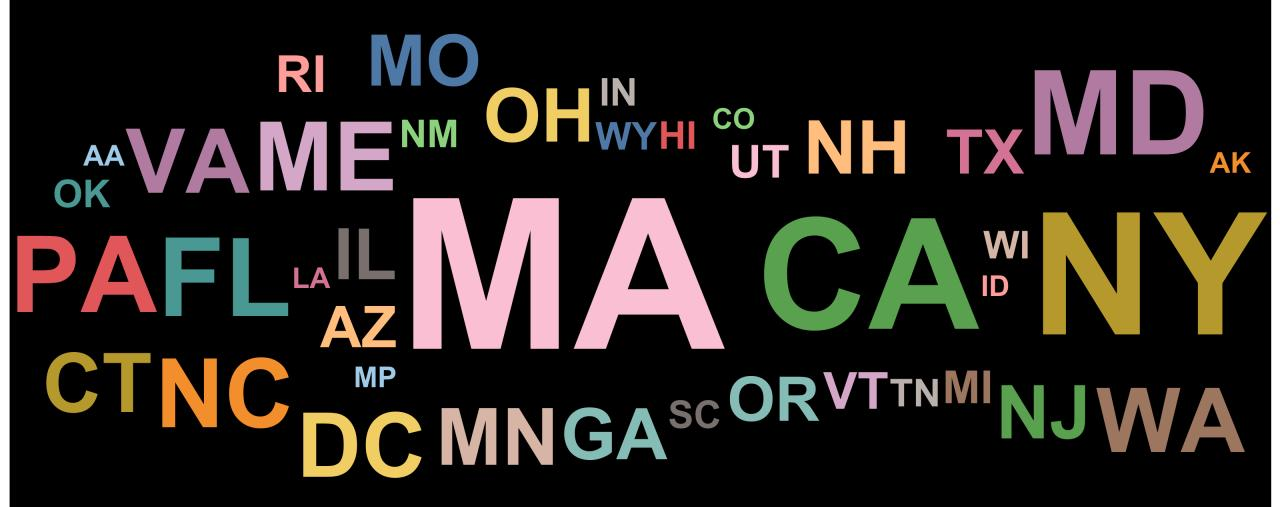
- Married
- 2.0 Kids
- 1.9 Grandchildren
- Talk to or see kids every week
- 25% still working/43% retired

- 8+ of 10 on a 10-point scale said they are happy
- High career satisfaction and believe we had successful career
- Most do 1-10 hours of voluntary work per week
- Big readers, life long learners
- Love to hike and walk
- For the future: want to travel and stay healthy (physically and mentally)

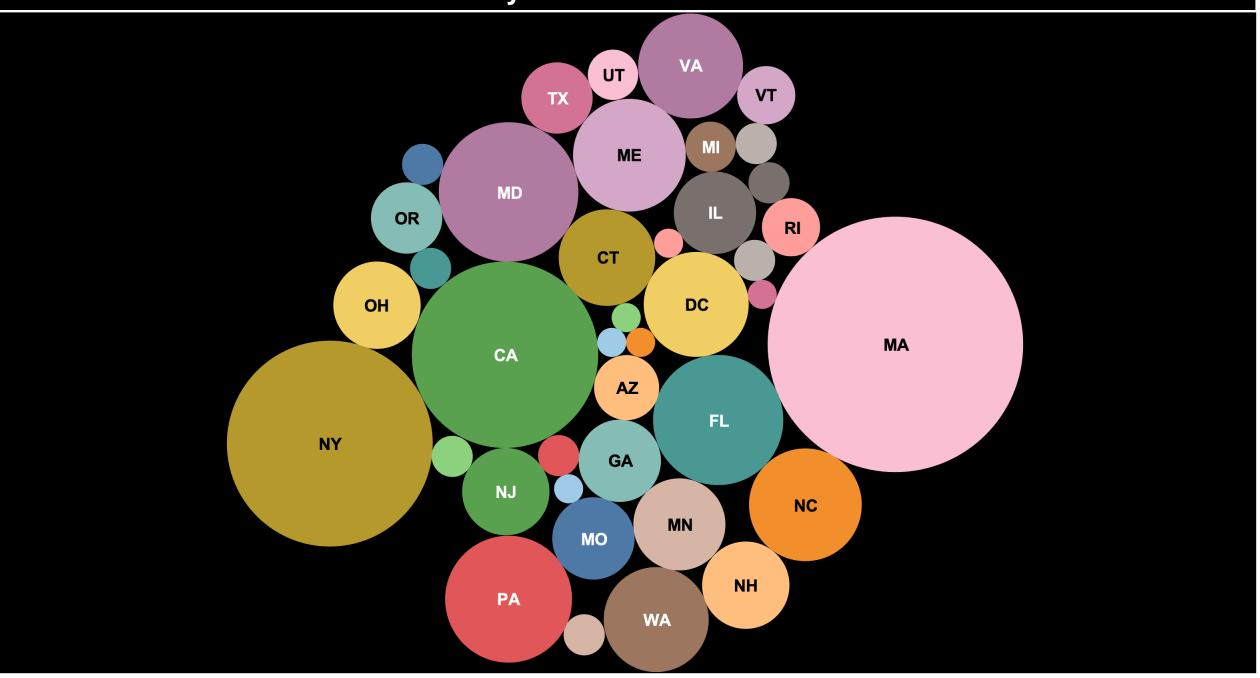
- 40% said they were basically happy at H-R
- Most thought concentration helped their career
- Non-academic activities in college topped by sports and 38% worked
- If we could have had a mulligan, 30% said they would have liked to studied more
- 96% vote regularly

Class of 1973 Submitted 50th Reunion Survey





Class Surveys Submitted from these States



Sections

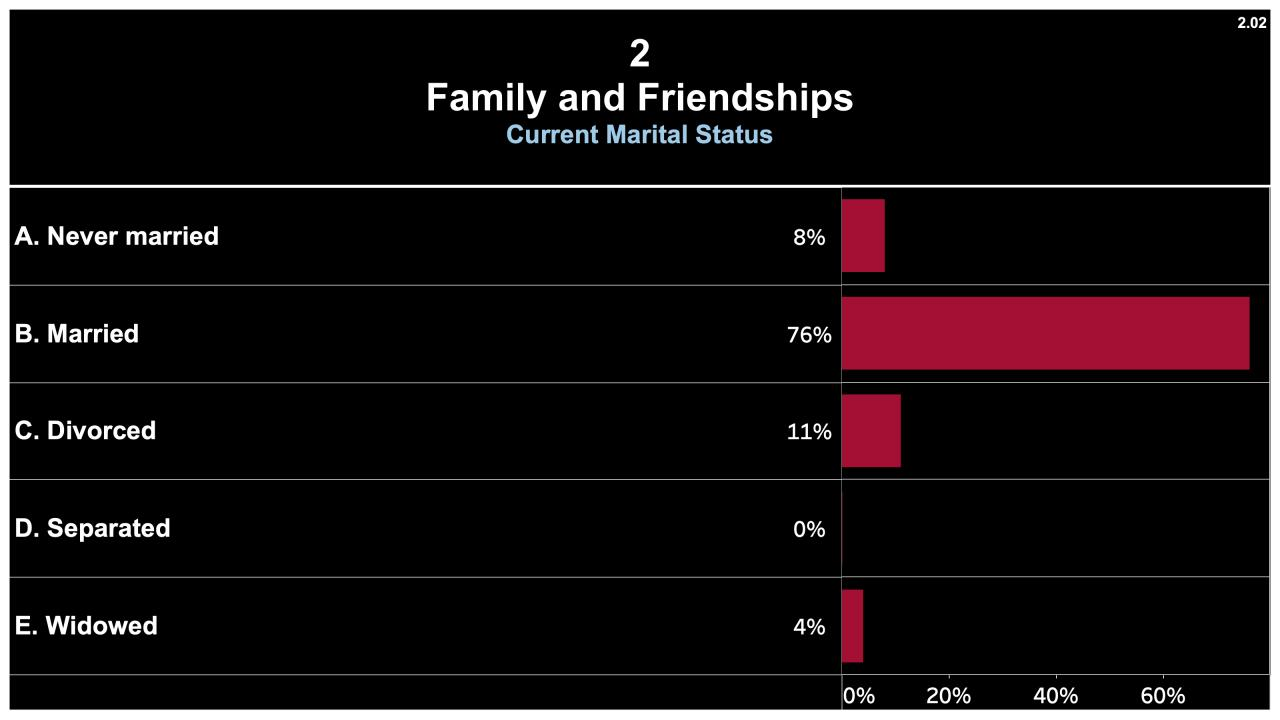
(# of questions in each section)

- 2 Family and Friendships (14)
- 3 Career and Employment (8)
- 4 Avocations and Free Time (8)
- **5 Lifestyles and Personal Choices (11)**
- **6 Harvard Experience (16)**
- 7 Political and Social Issues (19)
- 8 Technology (16)
- 9 Aging and Future (10)
- 10 COVID/Pandemic/Its Impact (14)

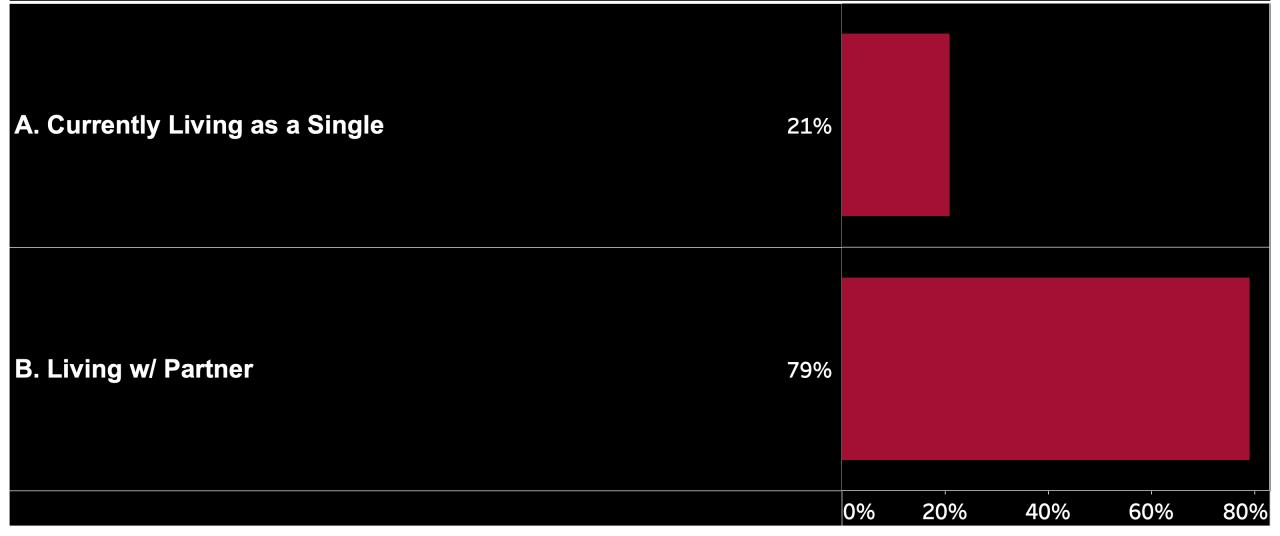
2 Family and Friendships



I'm not your little girl anymore, Mom, I'm in third grade.











MOM & POP GROCERETTE



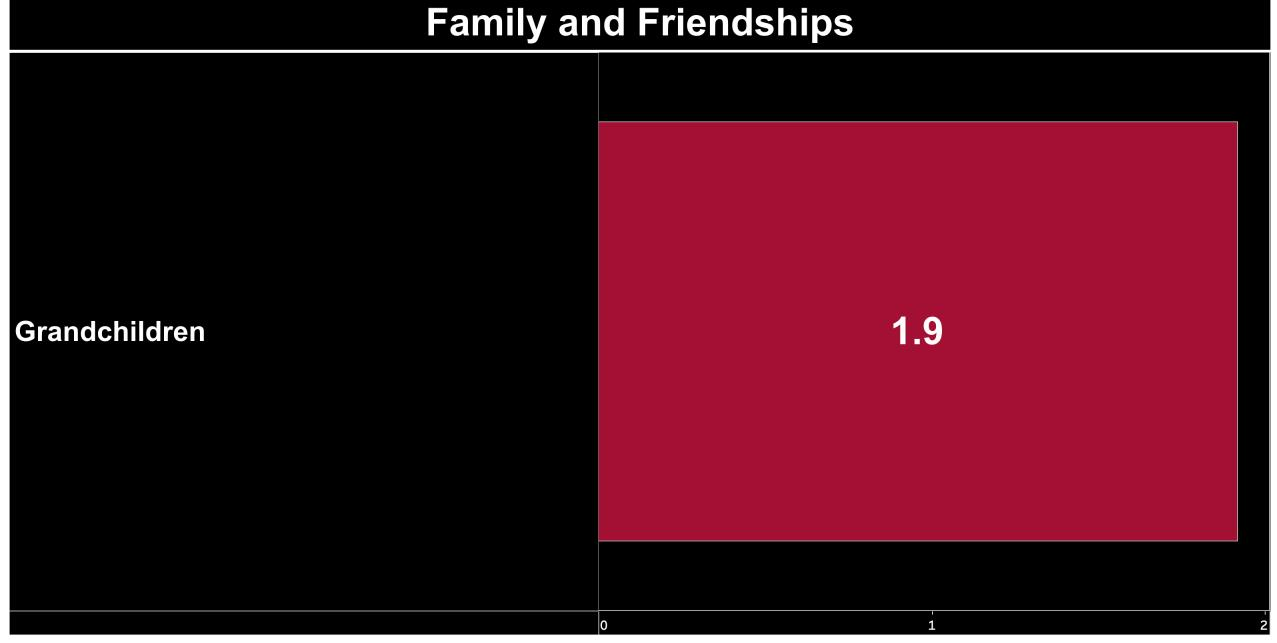


A. In my home	8%					
B. In your metro area	45%					
C. Near enough you could visit with a 1-2 hour drive	20%					
D. Near enough for a convenient plane trip	37%					
E. In the country, but it would take a longer trip to get there	36%					
F. Out of the country, but within a 12-hour flight	7%					
G. Out of the country and farther than a 12-hour flight	2%					
		0%	10%	20%	30%	40%

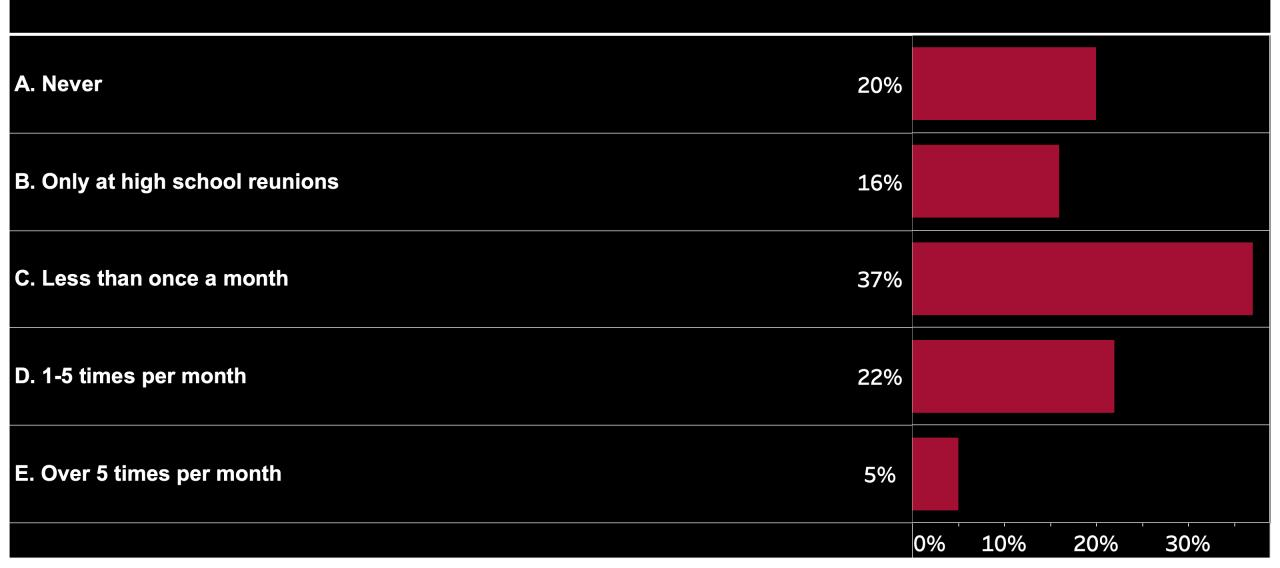
2 Family and Friendships

How often do you see or talk with your children

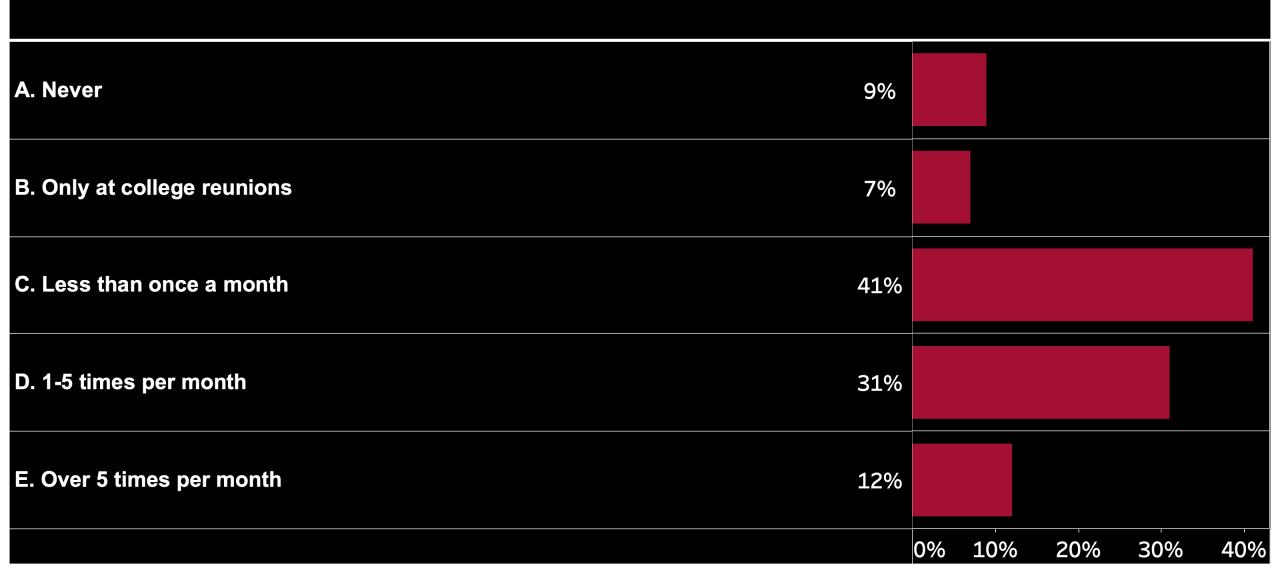
A. Every day	28%
B. Every week	67%
C. Every month	20%
D. Less than once a month	5%
E. Only on holidays and special occasions	1%
F. Not if I can help it	1%
G. Other	2%
	0% 10% 20% 30% 40% 50% 60%









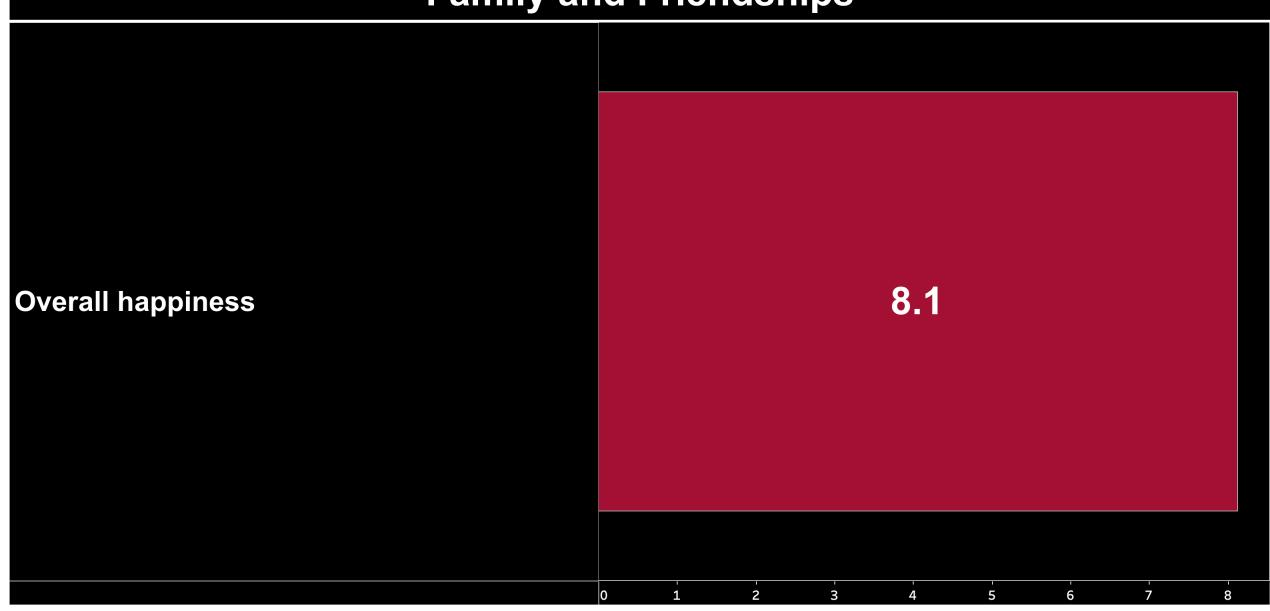


2 Family and Fr

Family and Friendships
Contact with GRADUATE SCHOOL classmates

A. Never	
B. Only at graduate school reunions or professional meetings 10%	
C. Less than once a month 33%	
D. 1-5 times per month	
E. Over 5 times per month 4%	
F. Not applicable	
	0% 10% 20% 30%





3 Career and Employment



First job interview?

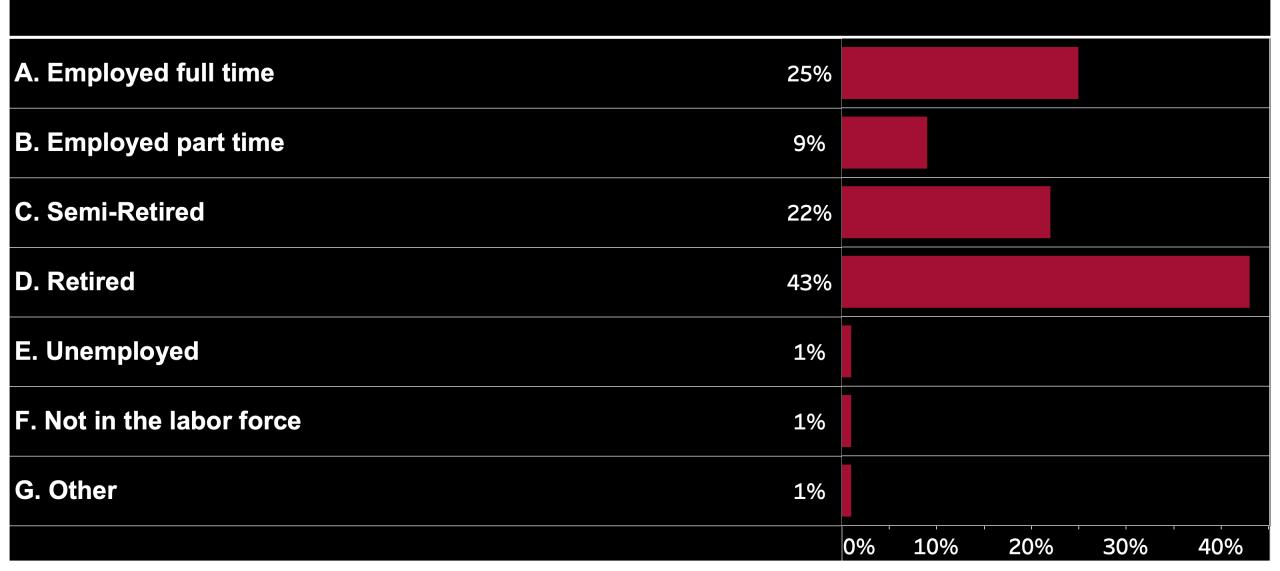
3 Career and Employment

Career: largest segment of your work experience

A. Academia / Research	17%					
B. Arts	6%					
C. Business / Finance / Consulting	19%					
D. Domestic Engineer	0%					
E. Education / Administration (K - 12)	2%					
F. Engineering / Technology	4%					
G. Government / Public	7%					
H. Judicial / Legal System	17%					
I. Medicine	19%					
J. Non-Profit Services	5%					
K. Other	13%					
		0%	5%	10%	15%	



Current employment status



3.05a Successful Career

- Professional recognition and self-fulfillment
- Making the world a better place
- Gratifying profession from interacting with people, financially rewarding, pleasure in helping others, and as a good role model for my family
- Raising children, grandchildren. Adding to health, happiness of others
- Meaningful work, adequate compensation, ability to balance work with family life
- No idea

3.07 Career Satisfaction (1 of 4)

- The most important thing I accomplished was a stable home life and raising four accomplished children.
- I did what I intended to do -- work in the public sector and contribute to making government work better at both the national and the local level.
- I have reinvented myself several times and will keep doing so...
- I consider myself very lucky to have worked with creative people my entire career. Same frustration I suspect many female members of our class feel in terms of compensation and constantly being interrupted in meetings!

3.07 Career Satisfaction (2 of 4)

- I have spent my entire career in the field of aging which has brought more professional and personal joy than I could have ever imagined as an undergraduate.
- I worked for most of my career in public interest law or in government to protect environmental quality and biodiversity. I care deeply about those values and found my work very meaningful. I also deeply appreciated the people I worked with in my career who shared these values and were a source of inspiration and community.

3.07 Career Satisfaction (3 of 4)

- My career working as a college advisor in a big, diverse public high school was meaningful EVERY SINGLE DAY. Sometimes it was painful, sometimes it was joyous, it was never boring or ordinary.
- I have kept the aspects of the career that meant the most to me and continued to do them in my retirement (but not as a business!)
- Became an accomplished chef and sourdough bread maker.

3.07 Career Satisfaction (4 of 4)


- Developed an interest in Craftsman art and architecture, purchased and restored a Craftsman home and collected Gustav Stickley furnishings and oriental carpets, and collectibles.
- Learned about gardening flowers and designed a garden with over 2,500 bulbs and 100 shrubs and trees and planted most of them.
- Studied gunsmithing and hand loading cartridges, built custom firearms, trained for more than ten years in tactical self-defense, hostage rescue, with handguns, rifles, and shotguns.

4 Avocations and Free Time

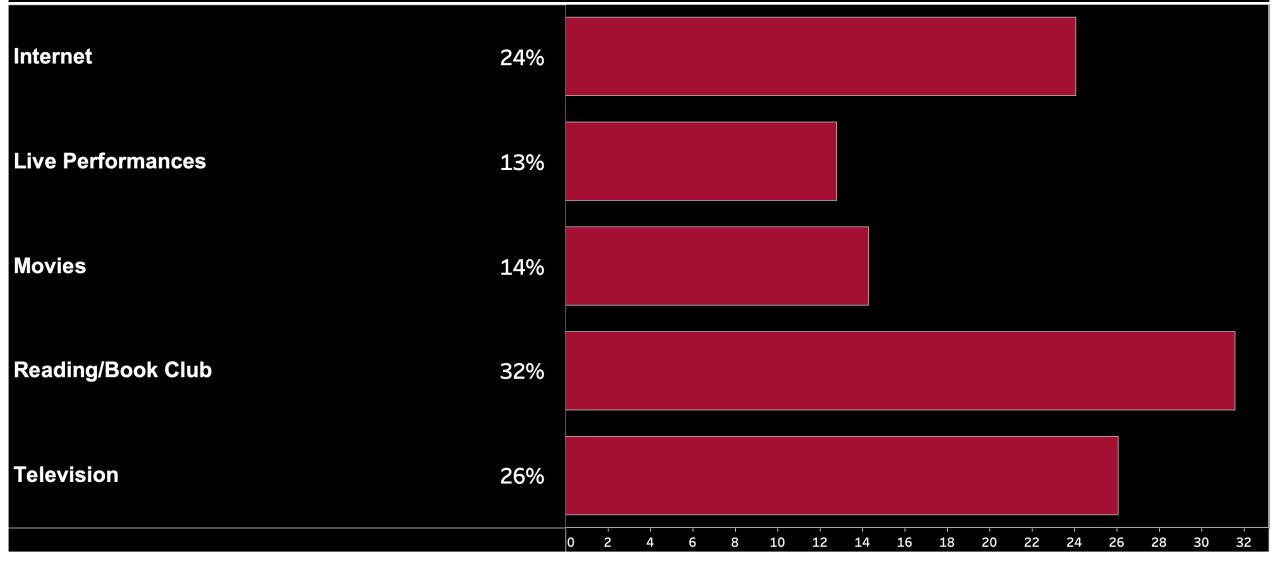


Avocations and Free Time

How involved in the arts: Performing, Visual, Literary, Other





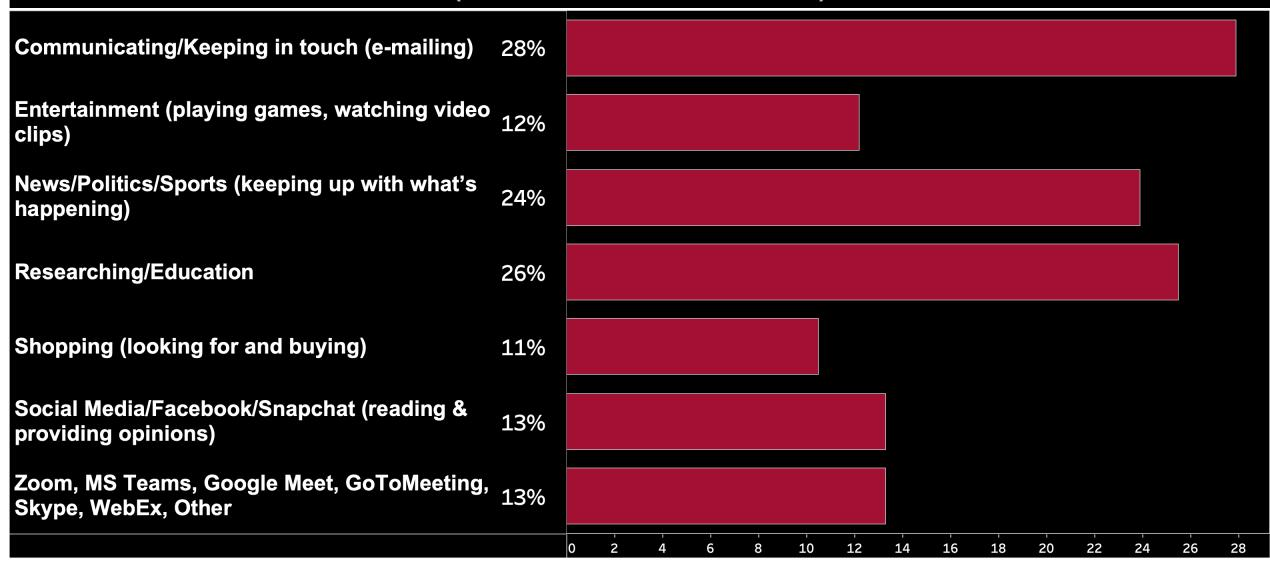


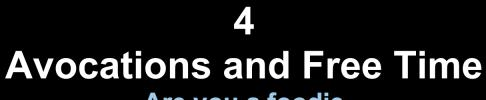




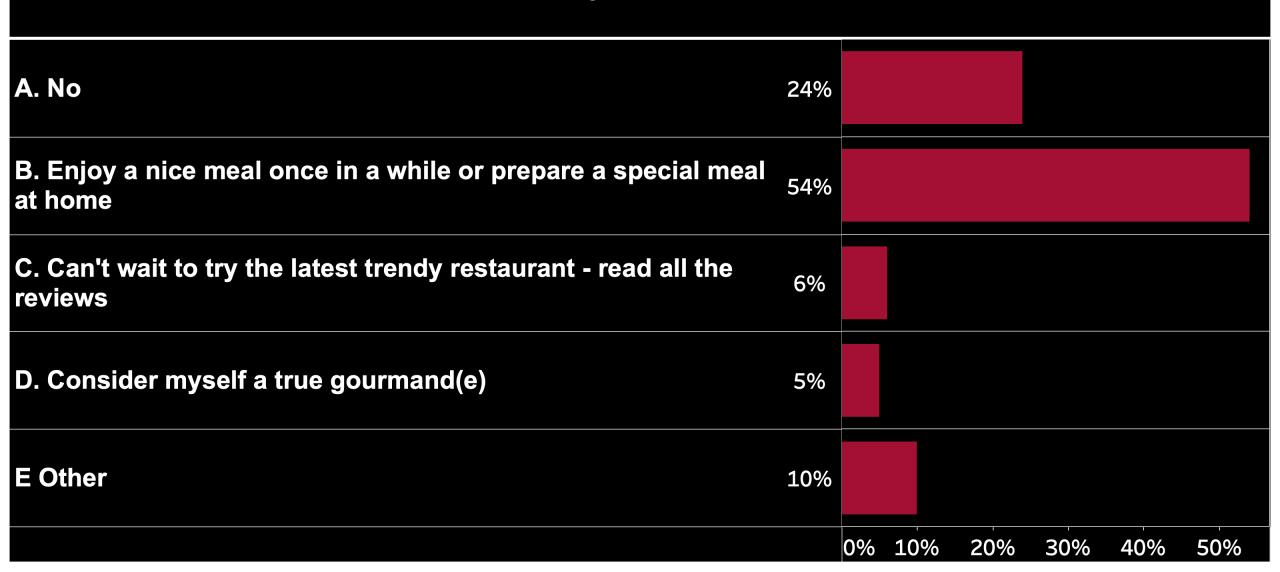
Avocations and Free Time

(Allocation of Online Time)





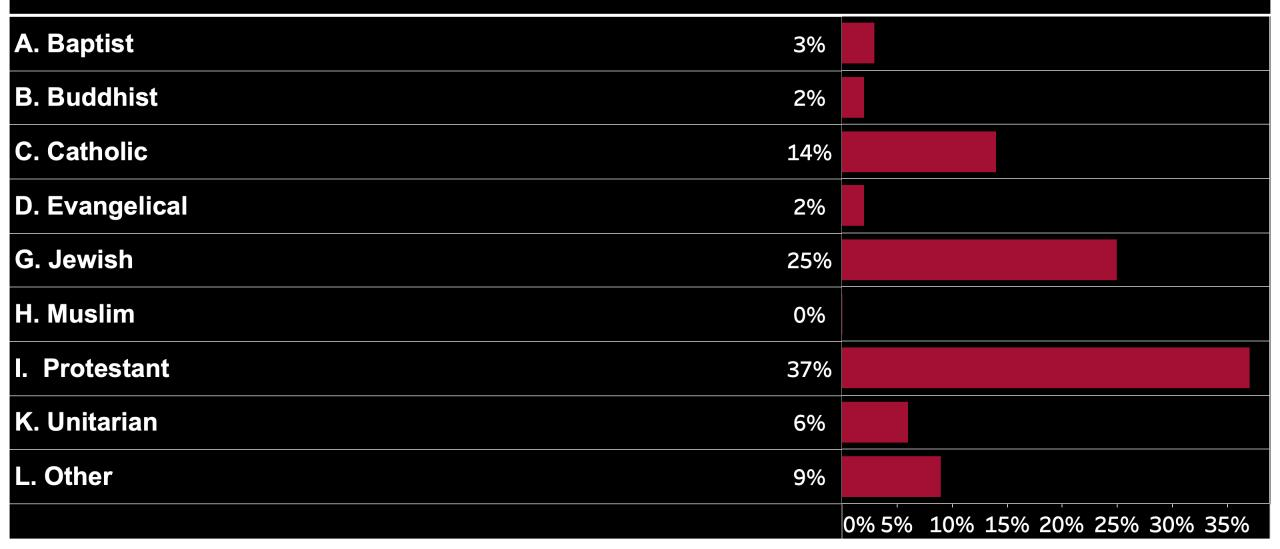
Are you a foodie



5 Lifestyles and Personal Choices

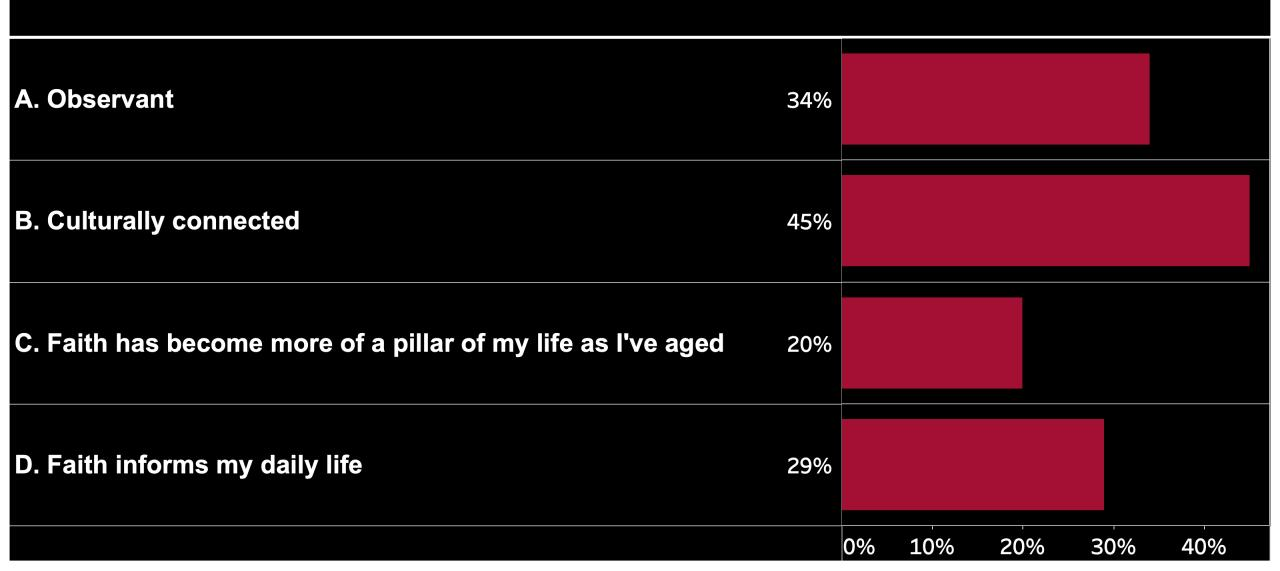


Current denomination





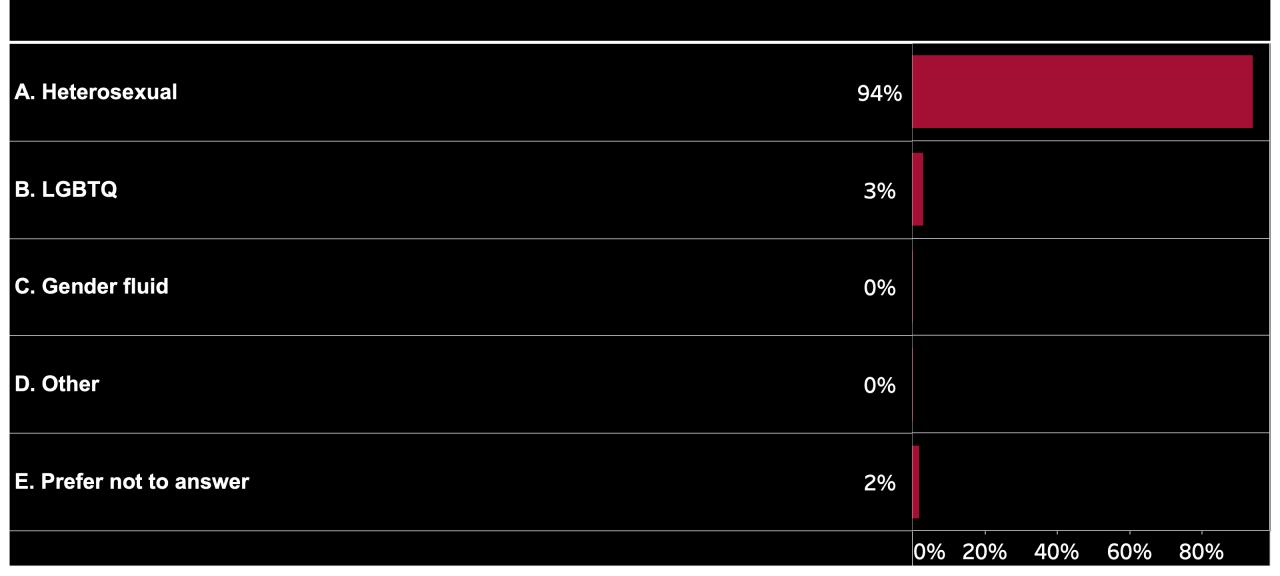
Do you consider yourself



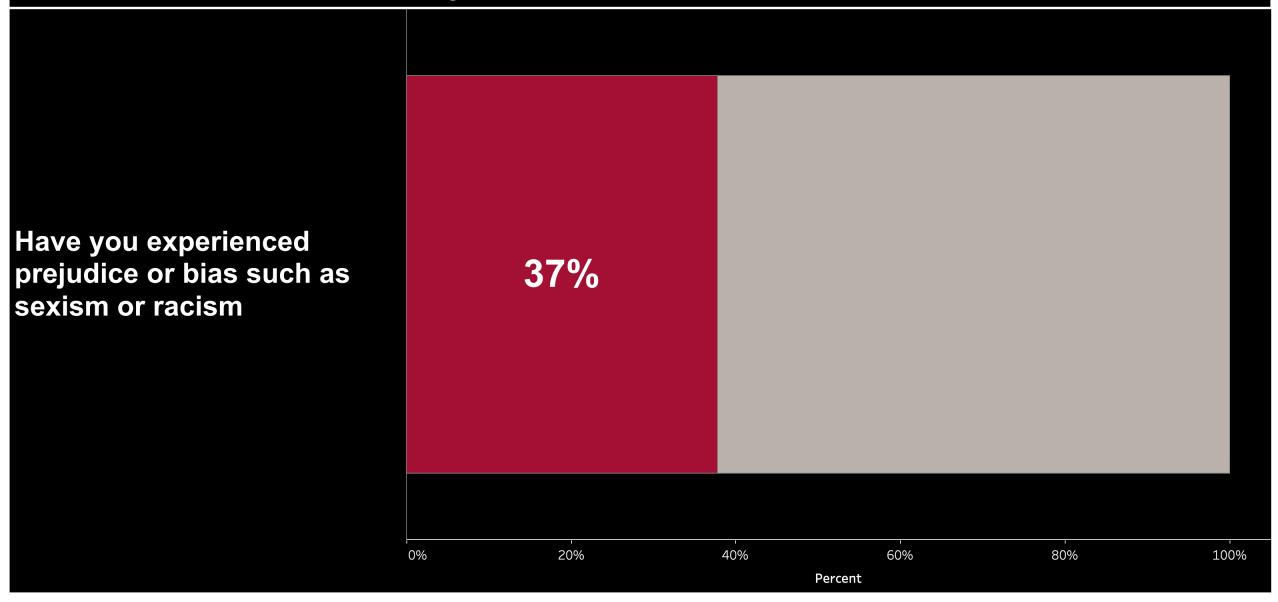
By Dan Piraro Bizarro Dist. I'll King Features BIZARRO.COM Facebook.com/BizarroComics The joyful, loving, eternally forgiving nature of dogs never tipped you off?



Sexual orientation




5 Lifestyles and Personal Choices





Lifestyles and Personal Choices

Experienced prejudice or bias such as sexism or racism: when, where



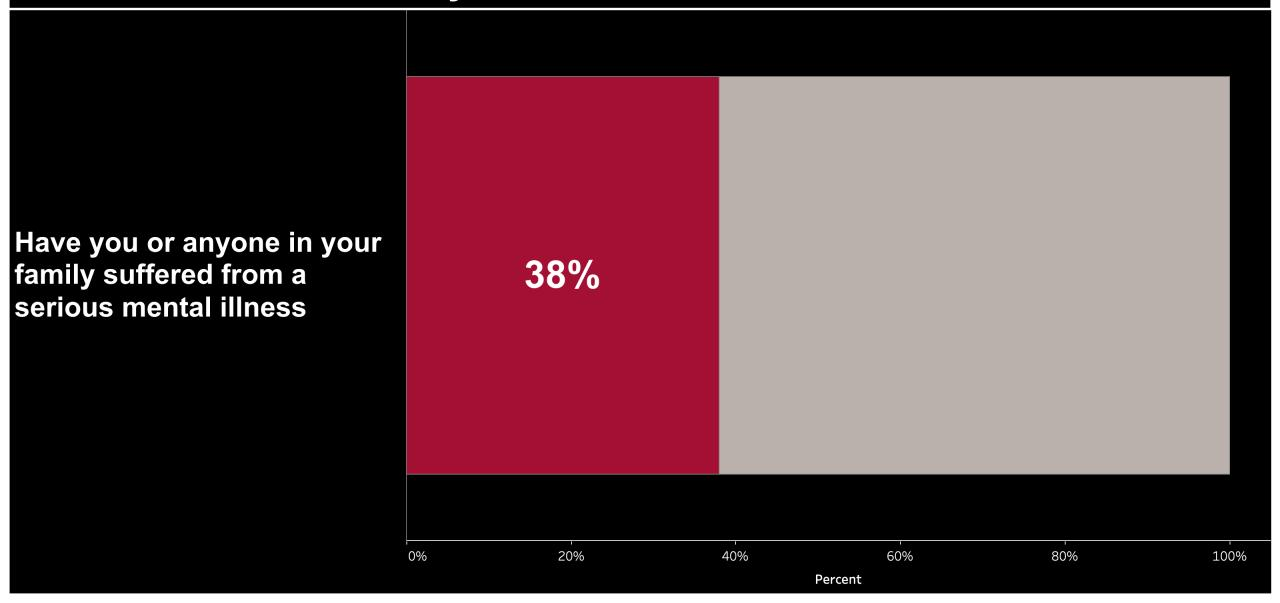
Prejudice


- Hasn't every sentient woman experienced sexism?!
- I am African-American and the family dealt with a legacy of breaking barriers.
- As a child, I encountered anti Semitism from my Latin relatives and anti-Latin bias from my Jewish relatives. I encountered periodic anti-semitism at Harvard. I was told I couldn't be a rabbi because I was a girl and that I could never be ambassador to the USSR because I was a woman, a Jew, and not rich.
- Not racism or sexism but growing up on less than a dollar a day I have experienced a lot of elitism from people who have no understanding about poverty in the US.
- There was and is a strong, and totally unjustified, bias against conservative thought.

At Harvard

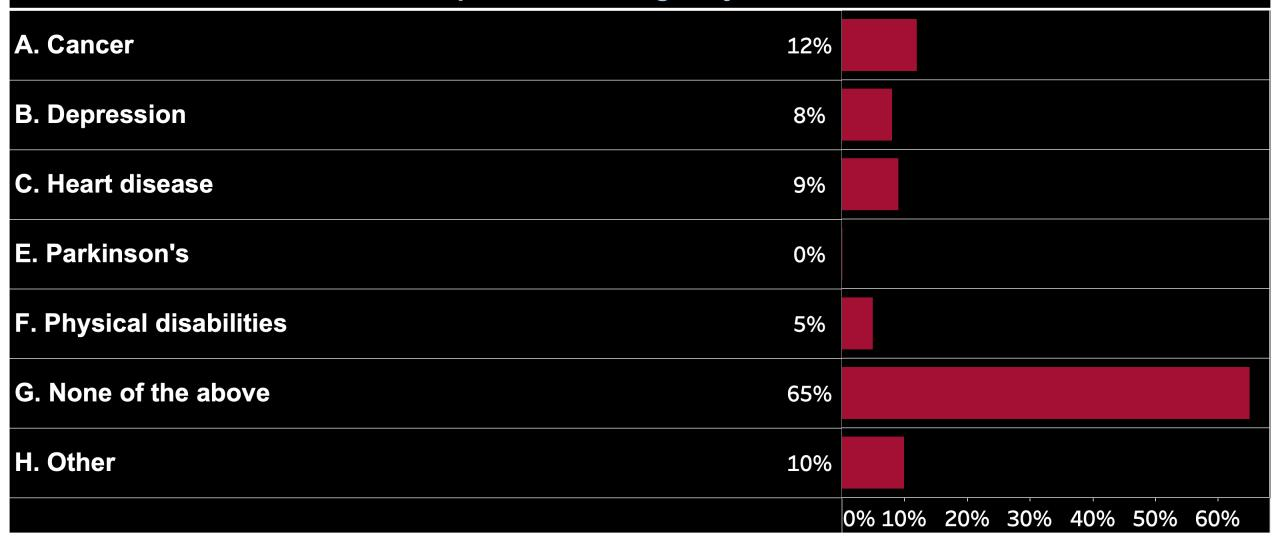
- Chairman of my department made it clear the quid pro quo if he were to write me a letter of recommendation. I later found out he was famous for sleeping with his students.
- I remember the "master" of Leverett House explaining that women should not be allowed to eat in the houses because it would decrease the intellectual atmosphere.
- As a child and at Harvard, I felt the impact of antisemitism. During my career just before retirement, ageism became an issue.

5 Lifestyles and Personal Choices





Health issues that have resulted in permanent change to your life





A. Gardening / Yardwork	42%					
B. Gym workouts	40%					
C. Hiking / walking	86%					
D. Individual sports (golf, tennis, swimming)	45%					
E. Pickleball	6%					
F. Skiing (water or snow)	20%					
G. Team sports (basketball, soccer, softball)	5%					
H. Water aerobics	3%					
I. Yoga	14%					
J Other	1%					
		0%	20%	40%	60%	80%

6 Harvard Experience





A. Yes, everything worked out the way I thought it would 37% B. Yes, it was good, but my profession has changed and I might do something 24% differently C. No, I think I would do things differently but end up in the same field 13% D. No, I would do everything differently and probably be in a different profession 6% E. Other 20% 10% 20% 0% 30%

Harvard Experience Extracurricular activities

A. Politics/Student Government	16%					
B. Arts/Cultural	34%					
C. Academic Interests	9%					
D. Sports (Intercollegiate or Intramural)	46%					
E. Job	38%					
F. Crimson	9%					
G. Independent	4%					
H. Lampoon	3%					
I. Advocate	1%					
J. Other	25%					
		0%	10%	20%	30%	40%

6 ryard Fy

Harvard Experience

What changes would you make during college if given a mulligan

A. Study more	32%
B. Study less	2%
C. Different concentration	18%
D. Different career path	8%
E. More extracurricular activities	29%
F. Do and see more around Cambridge and Boston	16%
G. Have a more active social life	23%
H. Wouldn't change much; do more of what I did	30%
I. Other	12%
	0%5% 10% 15% 20% 25% 30%

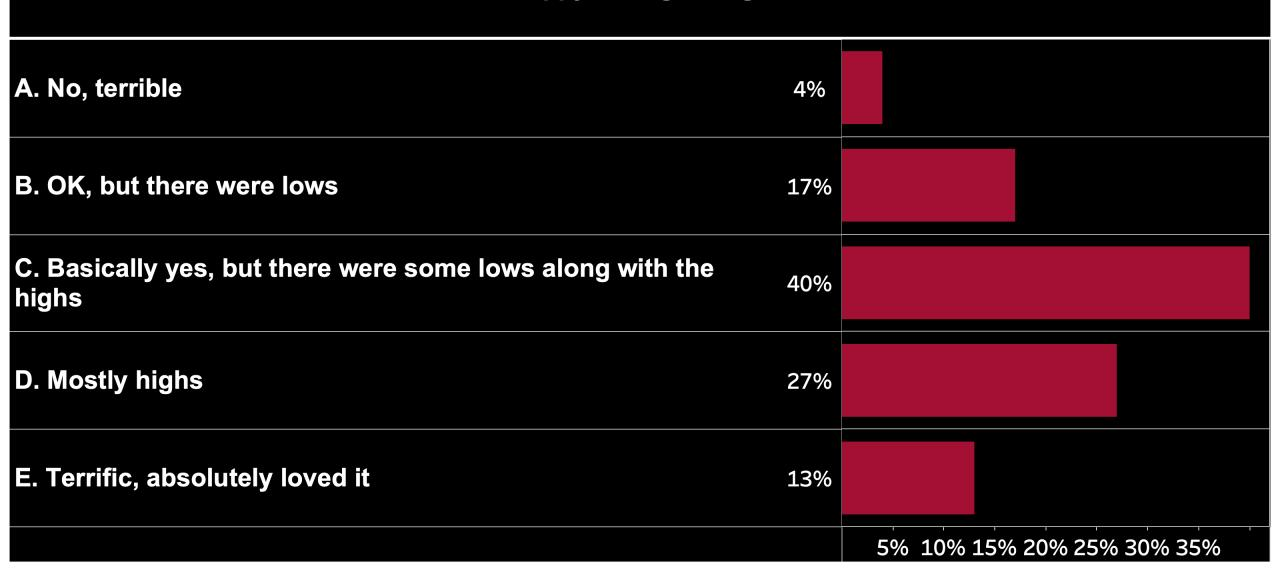
6 Harvard Experience

Non-academic college skill/talent you are proud of

A. Bid Whist	
B. Bridge/cribbage/chess/ pinochle	6
C. Guitar/piano/musical instrument	6
D. Foreign language	6
E. Act/sing/dance/juggle	6
F. Play tennis/golf/water polo/fencing/martial arts	6
G. Drive in Boston traffic	6
H. Other	6
	0% 10% 20% 30% 40% 50%

6 Harvard Experience

Happy during college



6.16 Life Different at State School Honors Program

- I would have probably done less interesting and challenging things
- I wouldn't have gotten to know so many great people
- The Harvard diploma has opened opportunities to me that I don't think I would have had with a State University diploma
- Not a choice, I'm a preppie
- Probably happier
- No idea

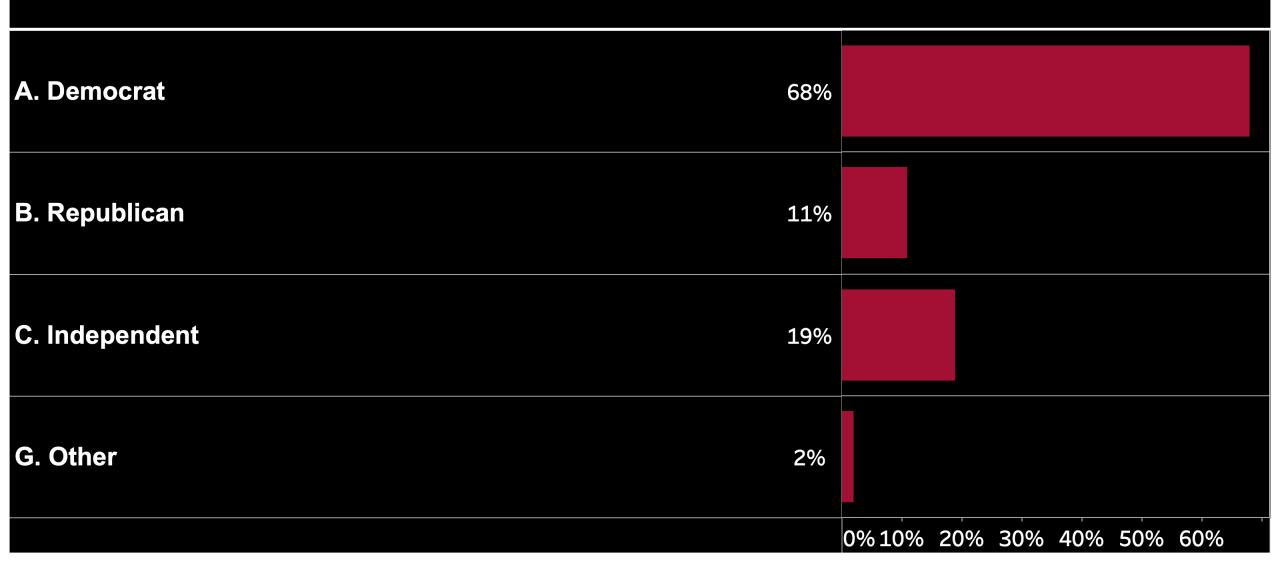
7 Political and Social Issues




"Am I affiliated with a party?"

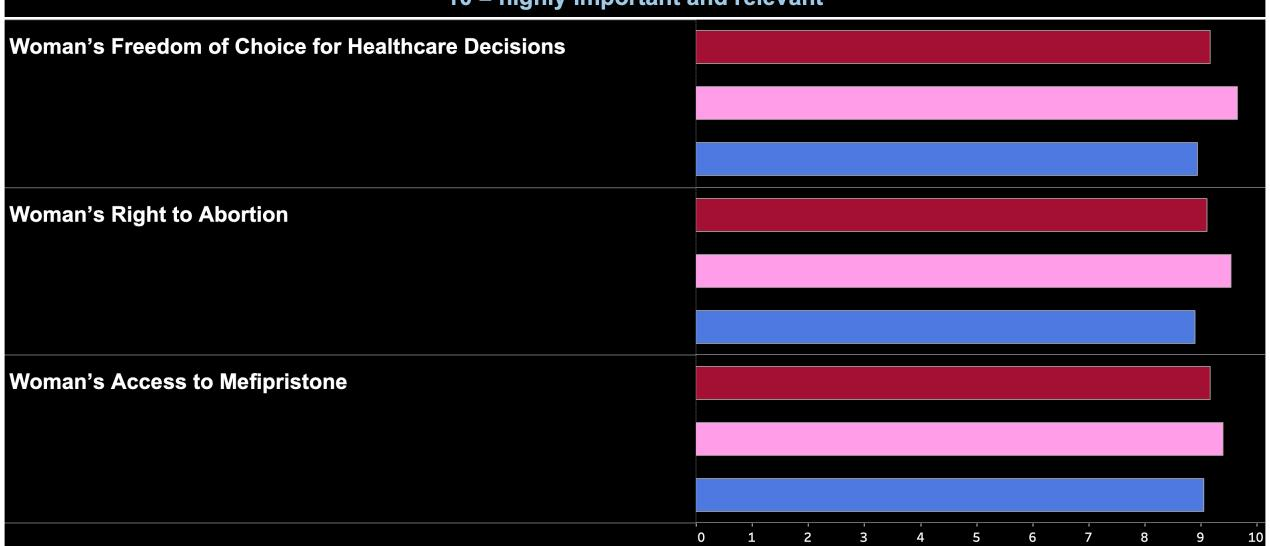


If U.S. voter, how registered

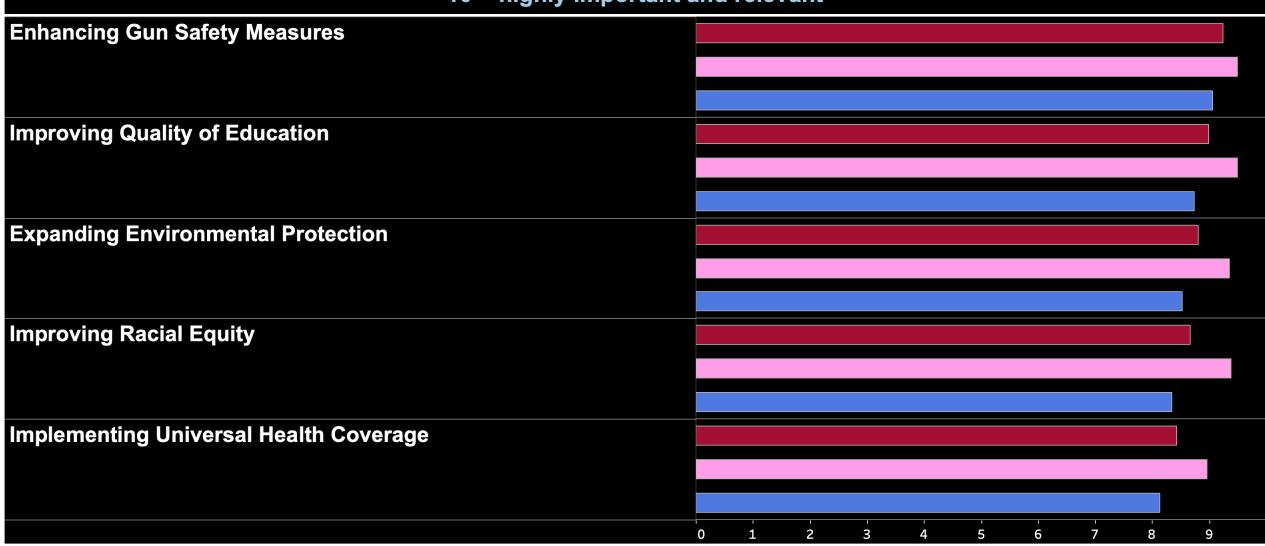




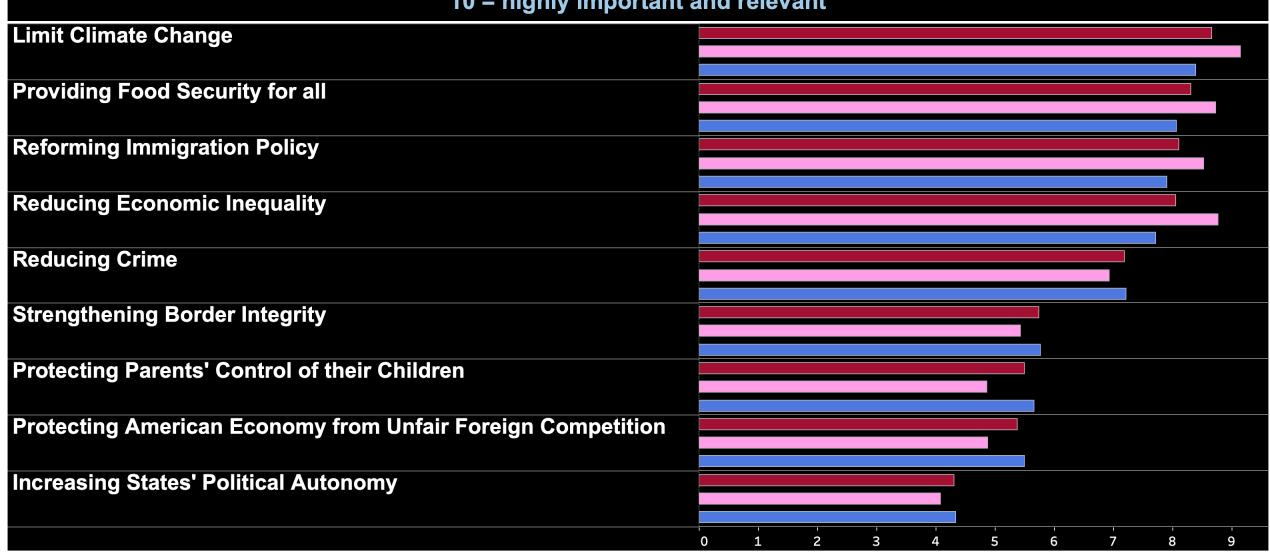
1 = not significant 10 = highly important and relevant




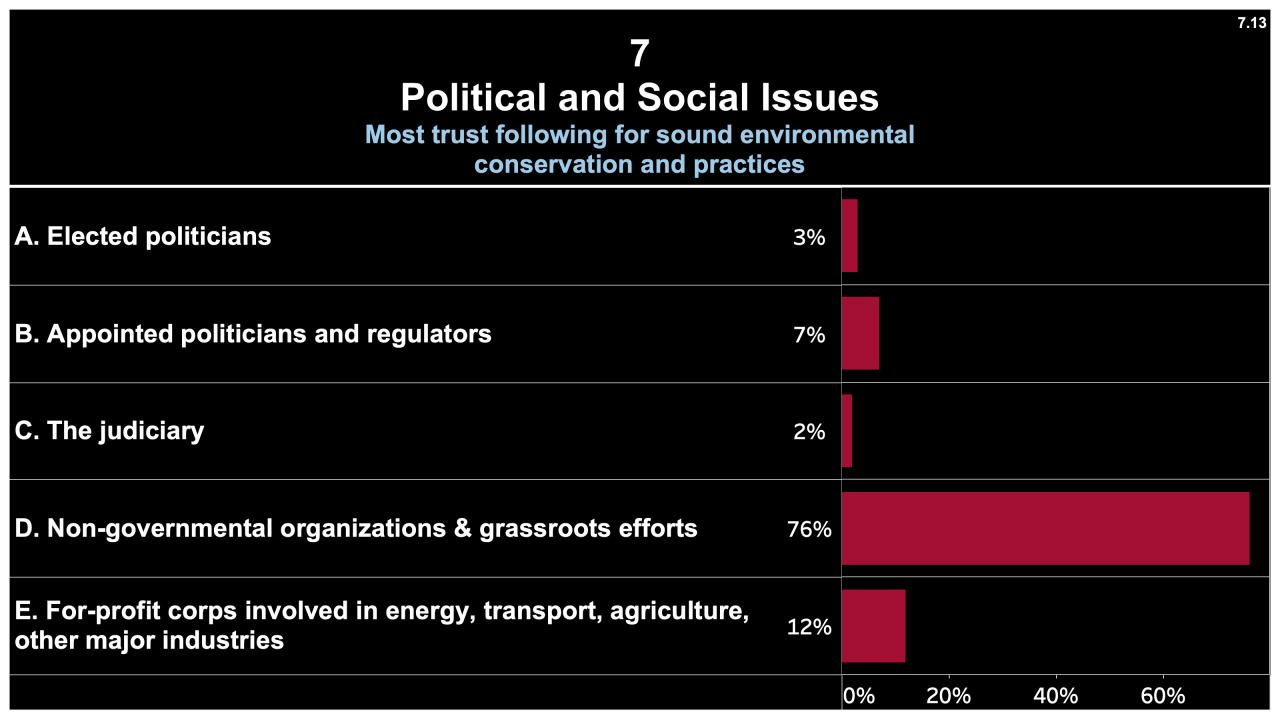
1 = not significant 10 = highly important and relevant



1 = not significant 10 = highly important and relevant



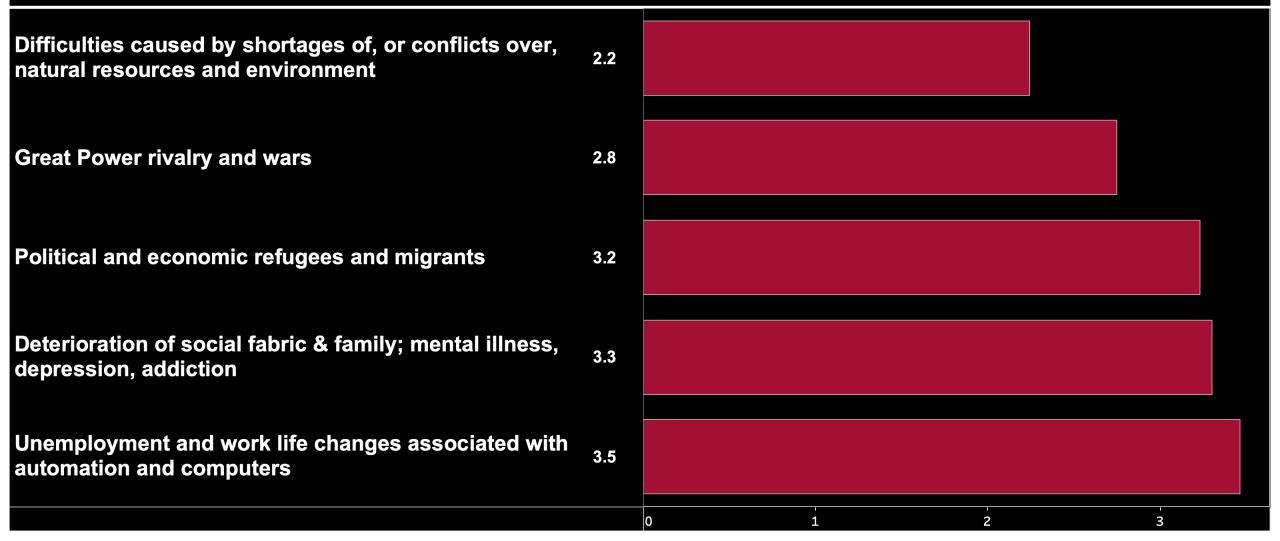







Dynnecof

Rank by Biggest Problem in the Next 25 Years (1 = high)



8 Technology




I just invented the "one" and the "zero". Let the Digital Revolution begin.

8

Technology
Technology impacted work/career

A. Not at all	1%					
B. Has increased my workload	33%					
C. Has decreased my workload	10%					
D. Allows me to work remotely	65%					
E. Has increased my productivity	68%					
F. Has made it easier to research topics	80%					
G. Has made me smarter	23%					
H. Was not in the work force	1%					
		0%	20%	40%	60%	80%



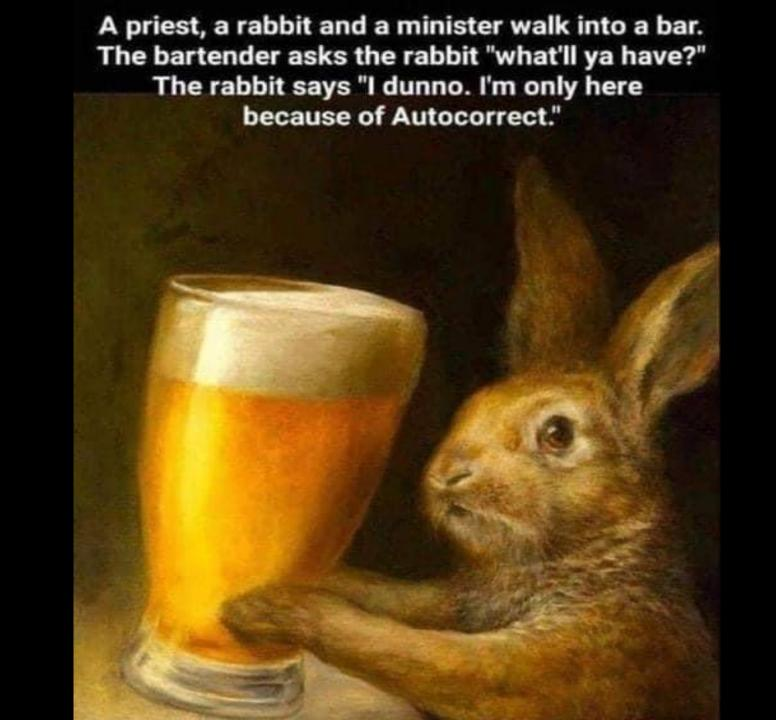
Technology
Active on social media? If yes which ones

ii yes willen elles							
A. Facebook	55%						
B. LinkedIn	42%						
C. Twitter	18%						
D. Instagram	23%						
E. YouTube	41%						
F. TikTok	2%						
G. Pinterest	4%						
H. Snapchat	1%						
I. Mastodon	2%						
		0%	10%	20%	30%	40%	50%

Bizarro By Dan Piraro BIZARRO.COM Facebook.com/BizarroComics Dist. 19 King Teatures Dude-you didn't even have a Facebook account. Talk about not existing! JOSH AND DESCARTES

8 Technology Use Internet as follows:

A. Meet/date new people online	3%					
B. Play new games online	8%					
C. Gamble online	1%					
D. Do my banking, investing, and shopping	82%					
E. Travel to interesting places w/ friends/children sitting on my recliner w/ headset	2%					
F. Unexpected news about family thru Ancestry.com, 23 & Me, DNA, other online sites	9%					
G. Can choose which programs (movies, news, documentaries) I want to watch at my convenience	67%					
H. Internet provides me w/ instantaneous answers to my questions	83%					
I. Other	10%					
		0%	20%	40%	60%	80%



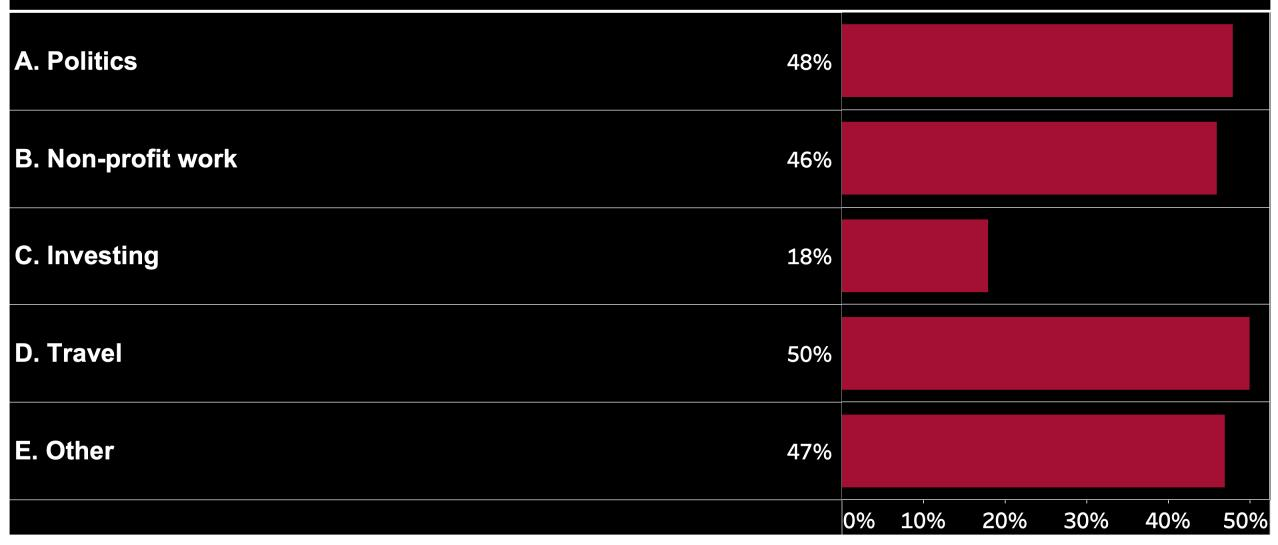
9 Aging and Future



"Good news, honey—seventy is the new fifty."



Main interests



9.03 3 top Bucket List Items

- Travel, travel, travel
- Spending time with family and friends
- See my kids happy and fulfilled in life
- Digitize a lot of stuff so my kids will have an easier time deleting me eventually; get rid of stuff in our basement and closets so our kids won't go through what we had to go through; stay alive and healthy a few more years (30 more would be nice.)
- Getting off all boards/committees
- Outlive my ex-wife
- Shoot my age on my 120th birthday
- Learn something every day
- I don't have a bucket list

9.09 **Legacy**

- Tried to do the right thing
- Worked hard
- Made people think
- Made people smile
- Passing on a good life to my children and their families and helping my community
- Helping women get elected to office
- Good husband and father. Nothing else matters as much to me.
- Service to others
- No idea

9.10 Next 20 Years

- Traveling, staying healthy, both physically and mentally
- Making my wife happy and helping my children and grandchildren
- Reading, painting, and traveling before old age closes all of those windows.
- 20 years!!! You're kidding. Given my health I don't think past the coming year
- Just enjoying each day, and praying to keep my health
- Writing, playing music, dancing, traveling and gardening
- I want lots of family time, and I hope to find new focus on some community efforts in which I can be helpful as a volunteer
- Grandchildren
- No idea

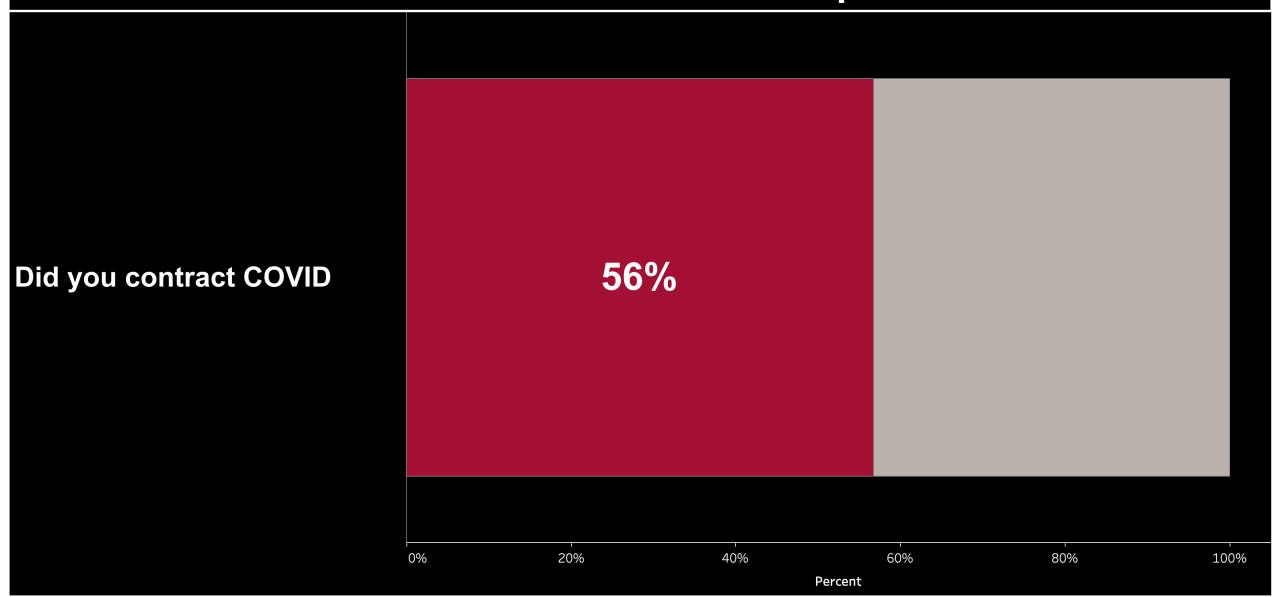
10 COVID - Pandemic - Its Impact

Are you going to get vaccinated?

You're crazy!, they haven't finished human trials!



10 COVID - Pandemic - Its Impact



10.11

Zoom

- Connecting with family and friends and colleagues
- For at least 10 hours on most days as I took zoom acting classes
- For book club meetings and other social get-togethers.
- Professionally and to maintain contact with friends/family. It enabled me to participate in many meetings/conferences I usually would have attended in person. Kept me in the game.
- See patients
- Family chats
- Business/Personal/Faith Connection
- No idea

Halloween Zoom Call



10.12 New Normal

- Aging population, more political and cultural division, less sense of everyone being part of the same community
- More flexibility about work, young people postponing life decisions
- More awareness about priorities
- You can stay home more
- Smaller circle of friends, less extraneous stuff
- 72 is the new 50
- No idea



Thank You

The Survey Committee

Chairs:

Stan Mark and Walt Mercer

Committee members

Marilyn Go, Rich Kelly, Manuel Monteiro, Walter Morris, Therese Steiner, Rick Weil

Additional thanks go out to several classmates who offered their comments and suggestions: Jesse Ausubel, Donna Brown, Ellen Fireman, Dick Friedman, Louise Ritchie, Natalie Shiras, and Bob Waldinger.

For Survey Data

HR '73 50th Reunion Website https://1973.classes.Harvard.edu

or

ClassACT HR73 website https://classacthr73.org/

Conclusion

As our kids' favorite short story goes:

"Once upon a time...the end"

Thank you!

See you at the next '73 reunion

Harvard-Radcliffe Class of 1973

50th Reunion

Confidential

Class Survey

Results to be presented on Wednesday, May 31, 2023 9:00 am - 10:30 am

Sanders Theatre

